

Table of Contents

Police Staffing	
Organization Chart	3
Patrol Division	. 4
Criminal Investigations Division	- 5
Animal Control	6
Support Personnel	7
Statistical Review	
Formatting:	
 NIBRS Introduction 	8
 NIBRS/UCR Comparison 	9
◦ UCR Long-Term Trends	10
• Review:	
Crimes Against Persons	11
∘ Crimes Against Property	13
∘ Crimes Against Society ······	15
All Other Offenses	16
• 2021 - 2022 Comparison	17
Certifications, Achievements, and Resources	
Department Awards	20
Personnel Awards	21
Online Resources and Social Media	22

Organization Chart



Patrol Division

Arrests: 1,118

Citations: 6,787

Warnings: 6,016

Officers Hired: 4

Officers Resigned: 8

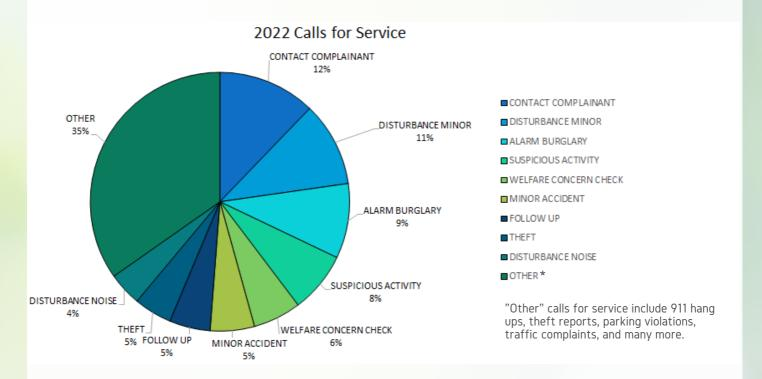
Current Staffing: 63

Maximum Staffing: 66

Traffic Stops: 8,583

Reports Written: 5,202

Calls Answered: 17,081



While Officers spend the majority of their time answering calls for service, they are also expected to patrol the hotels, apartments, businesses, and neighborhoods in their beats. They do both traditional and undercover patrols.

Standards for self-initiated activity are high as officers routinely conduct traffic stops, investigate suspicious vehicles and people, patrol our parks, walk through businesses and hotels, and check on homes under vacation watch.

Thanks to their hard work and tenacity, in 2022 Patrol arrested 6 sets of catalytic converter thieves and identified several more. Their efforts helped demonstrate a need for an ordinance against unlawful possession of these auto parts, which Addison City Council voted to ratify in March 2023.



Criminal Investigations Division

Cases Assigned: 4,969

Cases Cleared: 2,594

Cases Suspended: 2,333

Full Time Detectives: 7

Working Days/Year: 250

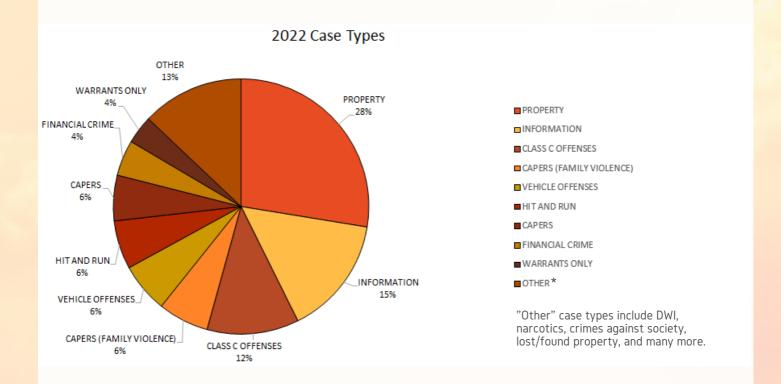
Cases Assigned/Day: 19.8

Cases Cleared/Day: 10.4

Vehicles Recovered: 110

Warrants Signed: 841

Flamethrowers seized: 1





In CID our Detectives each handle 5-15 cases a week. Cases investigated include everything from stolen lawn gnomes and lost wallets to organized vehicle burglary rings and murder.

Detectives are helped by officers on special assignment and civilian personnel to find, link, and distribute intelligence. They prosecute each case whenever lawful, ethical, and reasonable. Detectives manage their case load while also each untangling 1-2 complex, long-term investigations.

One of these special projects was the discovery and prosecution of a fuel theft ring responsible for thousands of gallons of stolen diesel across DFW. The suspects used a van with a homemade pump system in the passenger compartment. Detectives served 9 felony warrants on the group.

Animal Control

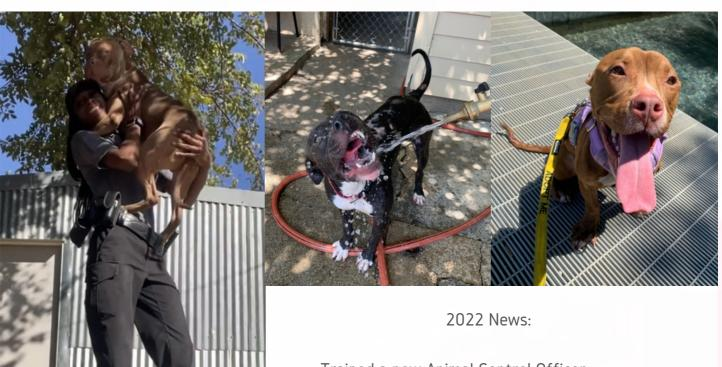
2 Animal Control Officers and 1 Animal Control Supervisor handle all animal-related calls for the Town. Our ACOs are on call 24/7 for any critical incident involving animals. Addison's top priority for all wild and domesticated animals is their safety, comfort, and health.

Primary Duties:

- Animal bite investigation
- Caretaking of loose, stray, and injured animals
- Animal adoptions and transfers
- Wildlife monitoring
- Cruelty and neglect investigation

Yearly Statistics:

- Impounded animals: 260
- Adoptions/reclamations: 216
- Transfers: 26
- Trap/neuter/release (TNR): 25
- Bite investigations: 18
- Most common name: Piper
- Most common breed: Pit bull



- Trained a new Animal Control Officer
- Helped multiple owners recover their dogs due to Addison's free microchip policy
- Brought a new, larger truck into service
- Hosted first community meeting

Support Personnel





Addison has 9 civilian employees serving behind the scenes in vital support roles. In addition to ensuring federal, state, and local legal compliance, our personnel file cases, safeguard evidence, submit proposals for new equipment and grants, maintain and upgrade fleet vehicles, run the License Plate Recognition (LPR) program, and answer public inquiries for reports, calls, statistics, arrests, and other records.

Personnel include 4 records staff, a quartermaster, two department assistants, a property technician, and a crime analyst. These employees often work together and with sworn personnel on projects, presentations, special events, and other miscellaneous tasks.

2022 civilian projects and accomplishments:

- Santa's Heroes gifts and household supplies (8 families)
- Latent Print Examiner program
- Victim's Compensation Fund project
- National Integrated Ballistic Information Network (NIBIN) firearms tracing
- Certified Records Analyst (CRA) training
- Metrocrest mental health statistics project
- 2,237 records requests fulfilled
- 370 safekeeping items released to their owners



STATISTICAL REVIEW

National Incident Based Reporting System (NIBRS)

Addison's Crime Statistic Reporting Format

As crime types and patterns have evolved over the decades, departments have sought to improve on data collection and capture more information about crime. The <u>National Incident Based Reporting System (NIBRS)</u> format is the current national standard for crime statistic reporting. NIBRS includes 52 Part A major crimes and 11 Part B minor crimes. The FBI mandated all agencies switch to the NIBRS format by 2020. Addison reached this goal in 2019.

NIBRS is an upgrade from the format used from 1930 to 2019: <u>Uniform Crime Reporting (UCR)</u>. UCR categorized offenses into two groups: Part I major crimes and Part II minor crimes. The seven major crimes are listed below. No victim/suspect relationships, location types, or property involvement were tracked, nor were lesser crimes in the same criminal incident.

With NIBRS, Addison can explore many more offense types and how the circumstances of those offenses evolve. Addison chooses to track both NIBRS and UCR formatted data to examine historical trends. Both formats will be explored in this report.

UCR Part 1 Offenses 7 crimes NIBRS Part A Offenses 52 crimes Murder Rape Rape Robbery Aggravated Assault Burglary Larceny-Theft Motor Vehicle Theft NIBRS Part A Offenses 52 crimes NIBRS Part A Offenses 52 crimes NIBRS Part A Offenses 52 crimes

STATISTICAL REVIEW

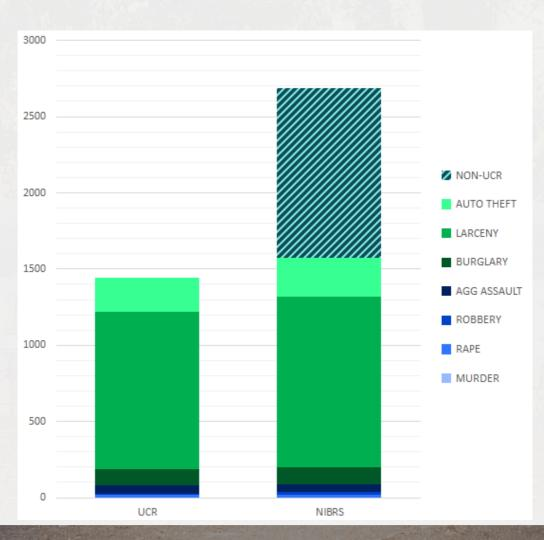
NIBRS vs UCR Comparison

Formatting Effects on Addison's Crime Rate

To demonstrate the large number of offenses now included in NIBRS, the same 2022 offense data was pulled in both the UCR and the NIBRS formats. All offenses not previously analyzed under UCR are grouped together under the label "NON-UCR."

The numbers of the traditional seven UCR Part 1 crimes are each slightly higher. NIBRS-style formatting contains both lesser-included offenses and offense types that were previously excluded. In 2022, our major crimes reported in NIBRS Group A format ended up being 1.8 times greater than the exact same data reported in UCR Part 1 format.

Addison's Total UCR Part 1 Offenses:



STATISTICAL REVIEW

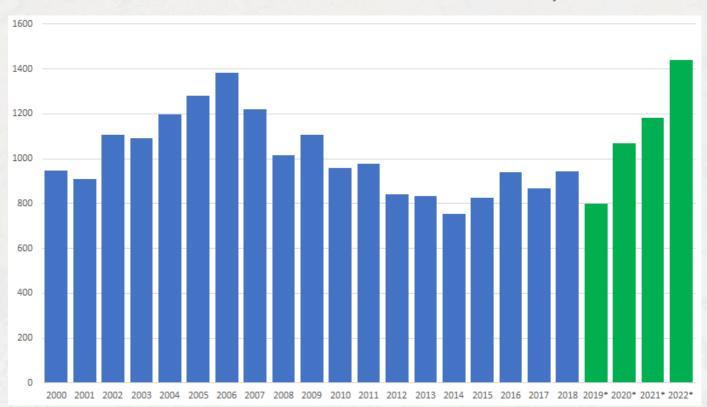
Uniform Crime Reporting (UCR)

Long-Term Crime Rate (UCR Only)

Total Part 1 Offenses:

	2018	2019*	2020*	2021*	2022*
Murder	0	1	0	3	3 1
Rape	13	10	9	19	15
Robbery	19	18	20	23	12
Aggravated Assault	40	51	42	53	52
Burglary	78	90	114	124	108
Larceny	706	508	671	759	1029
Auto Theft	88	121	212	203	224
TOTAL	994	799	1068	1184	1441

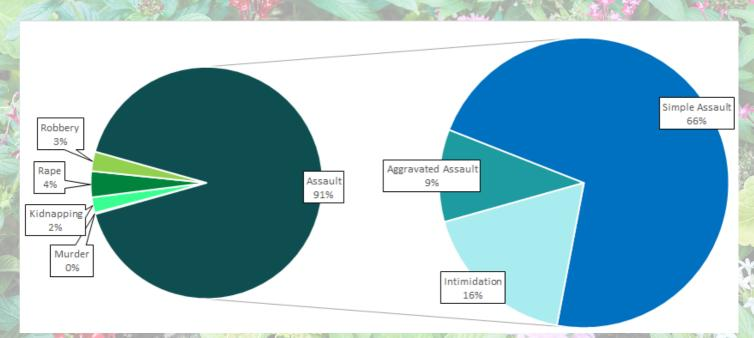
* 2019 - 2022 data adjusted from NIBRS format



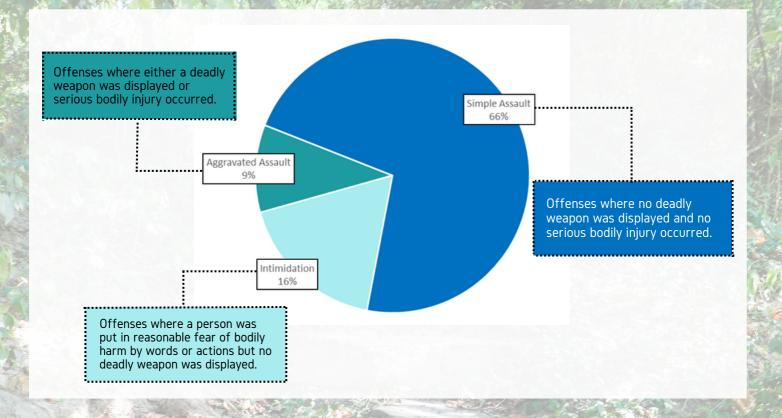
Crimes Against Persons

NIBRS Group	NIBRS Code Name	OFFENSES	CLEARED	CLEARED
	Murder & Nonnegligent Homicide	1	1	100.0%
Murder	Negligent Manslaughter	0	0	
	Justifiable Homicide	0	0	
Kidnapping	Kidnapping/Abduction	12	11	91.7%
	Rape	15	10	66.7%
	Sodomy	1	1	100.0%
Rape	Sexual Assault with an Object	0	0	
Kape	Fondling	4	4	100.0%
	Incest	0	0	
	Statutory Rape	0	1	
Robbery	Robbery	15	9	60.0%
	Aggravated Assault	52	30	57.7%
Assault	Simple Assault	363	296	81.5%
	Intimidation	89	57	64.0%
Trafficking	Commercial Sex Acts	0	0	
	Involuntary Servitude	0	0	
TOTAL		552	420	76.1%

91% of Crimes Against Persons offenses reported in 2022 were assaults. The "assault" category contains these three offense levels: aggravated, simple, and intimidation. "Intimidation" includes assaults by threat, terroristic threats, and similar acts. "Kidnapping" includes unlawful restraint. See next page for details.



Crimes Against Persons



In 2022, most crimes against persons (53%) were committed by a family member, dating partner, or household member. Often, assault suspects are either fully known or partially known to the victim. A sample of 2022 aggravated assaults showed that 63% were family violence related, 25% of suspects were fully known to the victim, and 12% of suspects were not fully known to the victim.

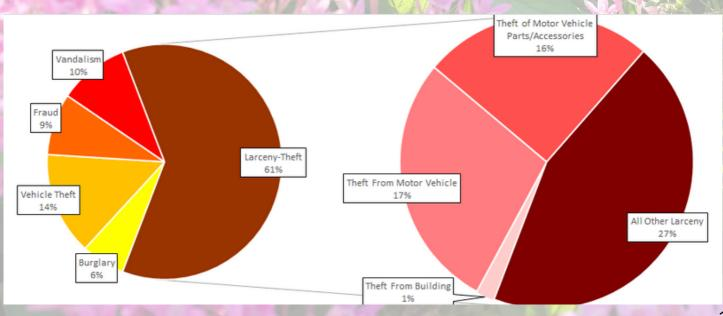
Addison experienced an overall 5.5% increase in crimes against persons from 2021 to 2022. Most of this increase was due to a higher number of simple assaults; there was a 21% increase. When an outcry is made, our first priority is the victim's safety. Officers ensure this by removing the suspect or helping the victim find a safe space to stay. Officers can also apply for an emergency protective order to prevent the suspect from legally returning to the residence. During ongoing incidents, officers patrol the surrounding area actively looking for the suspect. This is a cooperative effort between multiple patrol shifts, detectives, and support personnel.

Detectives also work hard to prosecute these suspects and make sure victims have a safe place to be. Addison participates in the Victim's Compensation Fund, which is currently being expanded to help more families. Overall, Addison's crimes against persons cases have a 76.1% clearance rate.

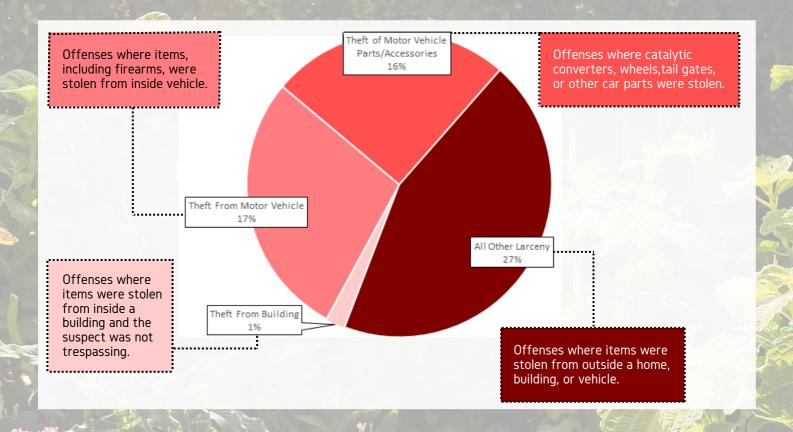
Crimes Against Property

NIBRS Group	NIBRS Code Name	OFFENSES	CLEARED	CLEARE
Arson	Arson	2	0	0.0%
Burglary	Burglary/Breaking & Entering	109	27	24.8%
Vehicle Theft	Motor Vehicle Theft	256	51	19.9%
	Counterfeiting/Forgery	30	11	36.7%
	False Pretenses/Swindle/Confidence Game	37	20	54.1%
	Credit Card/Automated Teller Machine Fraud	23	8	34.8%
Fraud	Impersonation	2	0	0.0%
	Welfare Fraud	0	0	
	Wire Fraud	0	0	
	Identity Theft	62	21	33.9%
Vandalism	Destruction/Damage/Vandalism of Property	175	30	17.1%
	Pocket-picking	0	0	
	Purse-snatching	0	0	
	Shoplifting	1	0	0.0%
	Theft From Building	23	6	26.1%
Larceny-Theft	Theft from Coin Operated Machine	1	0	0.0%
Larceny-There	Theft From Motor Vehicle	315	13	4.1%
	Theft of Motor Vehicle Parts/Accessories	283	6	2.1%
	Embezzlement	5	1	20.0%
	Stolen Property Offenses	0	0	
	All Other Larceny	495	99	20.0%
Cybercrime	Hacking/Computer Invasion	2	0	0.0%
Coercion	Extortion/Blackmail	0	0	
Coercion	Bribery	0	0	
TOTAL		1821	293	16.1%

62% of Crimes Against Property offenses reported in 2022 were thefts. The "theft" category contains 9 specific offense types and an "all other larceny" catch-all category. Property crimes, whether in UCR or NIBRS format, have the lowest clearance rates due to lack of suspect information. See next page for details.



Crimes Against Property



In 2022, Addison saw an increase in catalytic converter thefts (+128%). Addison's increased theft rate is in line with the rest of the DFW region. This offense takes just a few seconds and costs the victim \$1000-3000. Likely targets include vehicles with higher ground clearance (trucks, SUVs) parked in hotels and business parking lots. Each week, personnel examine data for date/time/location trends and officers conduct directed patrols in those areas. These efforts led to several theft and burglary arrests. Addison also does community outreach meetings discussing crime prevention, recent offenses, and crime trends with the public.

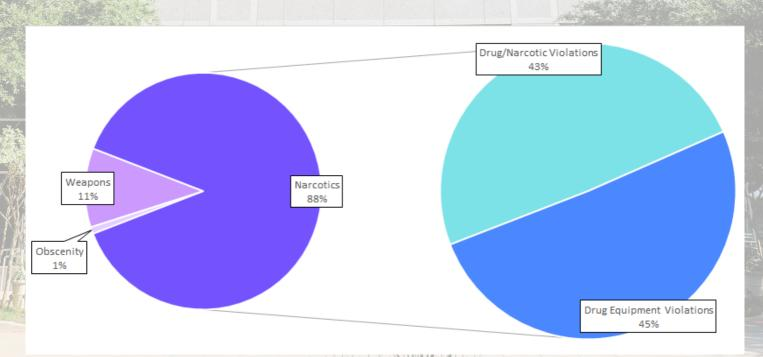


Crimes Against Society

NIBRS Group	NIBRS Code Name	OFFENSES	CLEARED	CLEARED
	Prostitution	0	0	
Obscenity	Assisting or Promoting Prostitution	0	0	
Obsceriffy	Purchasing Prostitution	0	0	
	Pornography/Obscene Material	3	0	0%
Weapons	Weapon Law Violations	34	31	91%
Animal Cruelty	Animal Cruelty	0	0	
Narcotics	Drug/Narcotic Violations	137	135	99%
Naticoucs	Drug Equipment Violations	141	141	100%
	Betting/Wagering	0	0	
Gambling &	Operation/Promoting/Assisting Gambling	0	0	
Tampering Gambling Equipment Violation		0	0	
	Sports Tampering	0	0	
TOTAL		315	307	97.5%

88% of the Crimes Against Society offenses reported in 2022 are drug or narcotics related. The chart on the right breaks down the "narcotics" category into the 2 types:

- Drugs/narcotics violations (possession, sales)
- Drug equipment violations (paraphernalia)

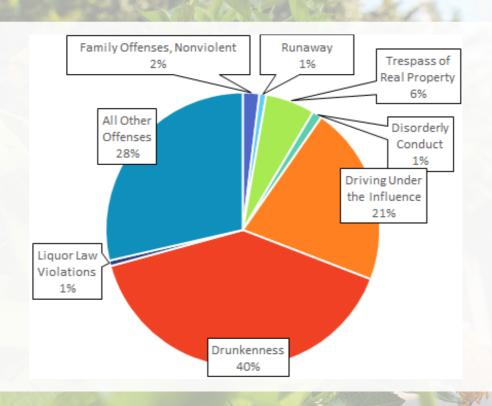


All Other Offenses

NIBRS Group	NIBRS Code Name	OFFENSES	CLEARED	CLEARED
Family	Family Offenses, Nonviolent	12	8	67%
Ганшу	Runaway	5	5	100%
Other Theft	Bad Checks	0	0	
	Curfew/Loitering/Vagrancy Violations	0	0	
Public Conduct	Trespass of Real Property	36	29	81%
Public Conduct	Peeping Tom	0	0	
	Disorderly Conduct	7	5	71%
	Driving Under the Influence	131	131	100%
Alcohol	Drunkenness	247	247	100%
	Liquor Law Violations	4	4	100%
All Other Offenses		177	148	84%
TOTAL		619	577	93.2%

The total number of offenses in each NIBRS code name are represented in the pie chart below. The NIBRS code names with the largest number of reported incidents are drunkenness (public intoxication), driving under the influence (DWI), and trespass of real property (criminal trespass).

Due to the small number of offenses examined, these offenses are not grouped.



NIBRS: CRIME RATE

2021 - 2022

	NIBRS Group	NIBRS Code Name	2021	2022	% CHANGE
		Murder & Nonnegligent Homicide	3	1	-66.7%
	Murder	Negligent Manslaughter	0	0	
		Justifiable Homicide	0	0	
	Kidnapping	Kidnapping/Abduction	11	12	9.1%
		Rape	23	15	-34.8%
		Sodomy	1	1	0.0%
	D	Sexual Assault with an Object	0	0	
Crimes	Rape	Fondling	8	4	-50.0%
Against		Incest	0	0	
Persons		Statutory Rape	2	0	-100.0%
	Robbery	Robbery	26	15	-42.3%
		Aggravated Assault	51	52	2.0%
	Assault	Simple Assault	300	363	21.0%
Tue		Intimidation	98	89	-9.2%
	Trafficking	Commercial Sex Acts	0	0	
	Traincking	Involuntary Servitude	0	0	
	TOTAL		523	552	5.5%

	NIBRS Group NIBRS Code Name		2021	2022	% CHANGE
	Arson	Arson	1	2	100.0%
	Burglary	Burglary/Breaking & Entering	124	109	-12.1%
	Vehicle Theft	Motor Vehicle Theft	239	256	7.1%
		Counterfeiting/Forgery	32	30	-6.3%
		False Pretenses/Swindle/Confidence Game	21	37	76.2%
		Credit Card/Automated Teller Machine Fraud	72	23	-68.1%
	Fraud	Impersonation	0	2	
		Welfare Fraud	0	0	
		Wire Fraud	0	0	
		Identity Theft	71	62	-12.7%
Crimes	Vandalism	Destruction/Damage/Vandalism of Property	175	175	0.0%
Against		Pocket-picking	2	0	-100.0%
Property		Purse-snatching	0	0	
Property		Shoplifting	0	1	
		Theft From Building	19	23	21.1%
	Larceny-Theft	Theft from Coin Operated Machine	1	1	0.0%
	Larceny-Their	Theft From Motor Vehicle	269	315	17.1%
		Theft of Motor Vehicle Parts/Accessories	124	283	128.2%
		Embezzlement	1	5	400.0%
		Stolen Property Offenses	0	0	
		All Other Larceny	400	495	23.8%
	Cybercrime	Hacking/Computer Invasion	2	2	0.0%
	Coercion	Extortion/Blackmail	0	0	
	Coercion	Bribery	0	0	
	TOTAL		1553	1821	17.3%

	NIBRS Group	NIBRS Code Name	2021	2022	% CHANGE
[Prostitution	0	0	
	Obscenity	Assisting or Promoting Prostitution	0	0	
	Obscenity	Purchasing Prostitution	0	0	
		Pornography/Obscene Material	1	3	200.0%
Crimes	Weapons	Weapon Law Violations	53	34	-35.8%
Against	Animal Craelty	Animal Cruelty	2	0	-100.0%
Society	Narcotics	Drug/Narcotic Violations	152	137	-9.9%
Society	Narcoucs	Drug Equipment Violations	151	141	-6.6%
		Betting/Wagering	0	0	
	Gambling	Operation/Promoting/Assisting Gambling	0	0	
/Tampering	/Tampering	Gambling Equipment Violation	0	0	
		Sports Tampering	0	0	
	TOTAL		359	315	-12.3%

NIBRS: CRIME RATE

2021 - 2022

	NIBRS Group	2021	2022	% CHANGE
	Murder	3	1	-66.7%
	Kidnapping	11	12	9.1%
Crimes	Rape	34	20	-41.2%
Against Persons	Robbery	26	15	-42.3%
	Assault	449	504	12.2%
	Trafficking	0	0	
	TOTAL	523	552	5.5%

In 2022, there were fewer felony crimes against persons offenses reported to Addison. Most offenses in these categories were assaults, and of those, most were simple assaults. Our personnel will continue to prosecute these crimes and work with victims to ensure the best outcomes possible.

	NIBRS Group	2021	2022	% CHANGE
	Arson	1	2	100.0%
	Burglary	124	109	-12.1%
Crimes	Vehicle Theft	239	256	7.1%
	Fraud	196	154	-21.4%
Against Property	Vandalism	175	175	0.0%
Property	Larceny-Theft	816	1123	37.6%
	Cybercrime	2	2	0.0%
	Coercion	0	0	
	TOTAL	1553	1821	17.3%

Our largest crime rate increase in 2022 was for property crime. The majority of these offenses were committed under opportunistic, low risk circumstances such as forgotten wallets, unlocked vehicles, or valuables left in plain sight. Common targets include work laptop bags, backpacks, and purses left visible in restaurant or bar parking lots. Our detectives work hard to find video footage and evidence when possible.

Officers and detectives have arrested multiple thieves in both groups this year, most of which are known to Addison or surrounding agencies as repeat offenders. The intelligence shared by our agency has solved dozens of offenses in other cities. These cities have also helped us link their suspects to our offenses.

NIBRS: CRIME RATE

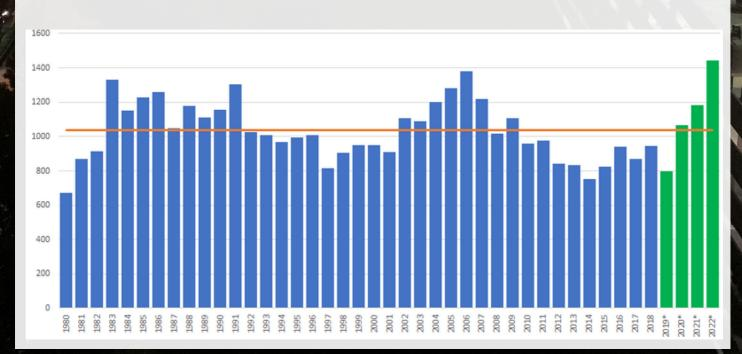
2021 - 2022



NIBRS	2021	2022	% CHANGE
Group B Offenses	619	619	0.0%
Persons Crimes	523	552	5.5%
Property Crimes	1553	1821	17.3%
Society Crimes	359	315	-12.3%
Total	3054	3307	8.3%

Historic UCR data shows crime rates are a cycle that includes a 7-9 year gradual increase followed by similar 7-9 year gradual decrease. Please see below for UCR offense totals over the history of our town.

Addison's Total UCR Part 1 Offenses:



2022 Achievements

Addison Police Department



In 2022, the Addison Police Department completed reaccreditation as a Texas Police Chief's Association Best Practices Agency.

Addison was one of the first agencies to participate in this program, which began in 2006. Since then, Addison has applied for and received accreditation five times.

Addison complies with 170 policies designed to protect individuals' rights, provide thorough service to the public, ensure proper incident documentation, and use safe training practices.





Certificate of Merit: Officers Womer, Sidwell, McDuffie, and Meraz (pictured, left)

Metrocrest First Responder of the Year: Motor Team Lead Chambers (pictured, right)

Life Saving Awards: Detective Schmidt

Mothers Against Drunk Driving Commitment Hero Award: Officers McDuffie and Wallace

ILEA Police Supervisor School Graduation: Sergeant Aller

2022 Achievements

Addison Police Personnel



Supervisor of the Year: Utley

- Days A Supervisor
- Years of Service: 12



Officer of the Year: Chambers

- Motor Unit Team Leader
- Years of Service: 17




Rookie of the Year: Davis

- Nights A Officer
- Years of Service: 3



<u>Detective of the Year:</u> Miller

- CAPERS Detective
- Years of Service: 14



<u>Civilian of the Year:</u> Morgan

- Records Supervisor
- Years of Service: 19



K-9 of the Year:

- Deployments: 30
- Years of Service: 3

Online Resources

Crime Maps, Emailed Alerts, And More

https://communitycrimemap.com

Very similar to Google Maps, this website plots a variety of crimes on a map so citizens can see what offenses are occurring in surrounding neighborhoods, in prospective towns, or across the United States.

- Date Range: Select a time frame of data.
- Event: Choose which offenses to view.
- Offenders: See where sexual offenders reside.
- Density Map: Create Heat Maps to see concentrations of offenses.
- Agency Layers: Pick which police agency's reported offenses to view.

If you click "Sign up for crime alerts" at the top right of the screen you can subscribe to an email summary of crimes occurring within a certain distance of your address.

Customizable fields include distance radius, frequency of emails (daily, weekly, or monthly), and crime types. You can even specify the time you would like to receive your email summary.



www.addisontx.net

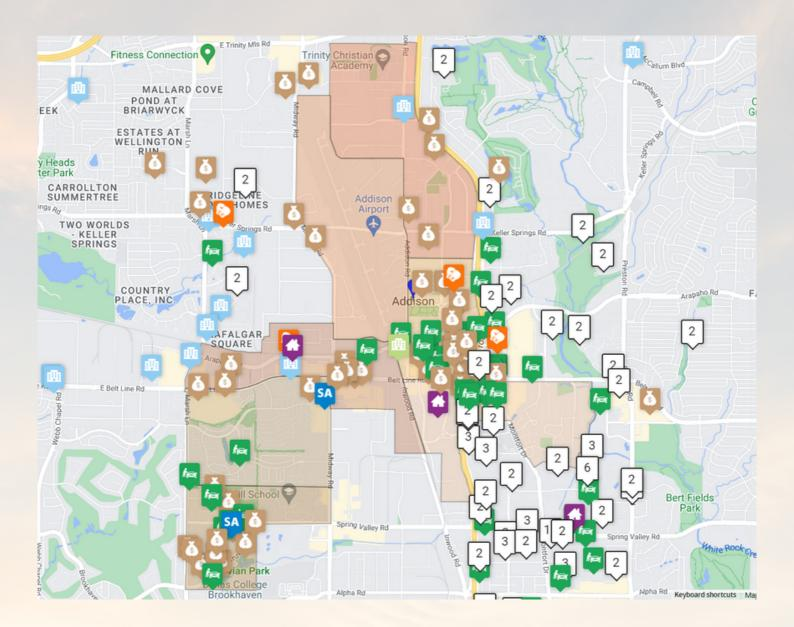
www.facebook.com/townofaddison/

www.facebook.com/townofaddisonpolicedepartment/

www.facebook.com/townofaddisonanimalcontrol/

Online Resources

Crime Maps, Emailed Alerts, And More



LexisNexis Community Crime Maps shows police call and report data so that citizens can see what offenses are happening in the town, other cities, or across the United States. Addison submits crime data for public viewing with the goal of transparency. Addison has been contributing to this database since 2015. Reports and calls are pulled, organized, and automatically uploaded every 24 hours. Community Crime Maps offers a viewing portal and several options including email subscriptions, customizable searches, and police beat layers.

Several of our neighbors, including Dallas, Carrollton, Coppell, and Irving, also upload at least partial report and call information. Addison aims for full reporting but does choose to withhold sensitive information, including juvenile offenses, assaults against police officers, and medical reports, out of respect for victim privacy.

While this data show a great bird's-eye view, this information is not and was never intended to represent every incident's final outcome. Call and report types are not updated as the nature changes, no lesser-included offenses are shown, and no clearances are available. The map only tells part of the story, as there are many stages where a supervisor, detective, prosecutor, or grand jury could alter the case's outcome.